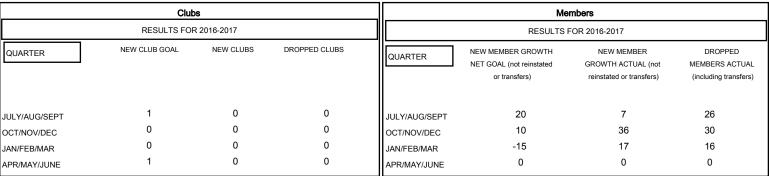


## MONTHLY MEMBERSHIP PROGRESS REPORT

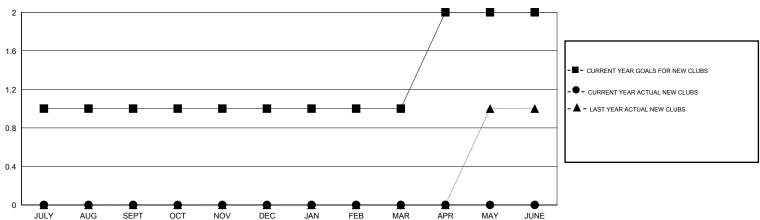
District 20 Y2

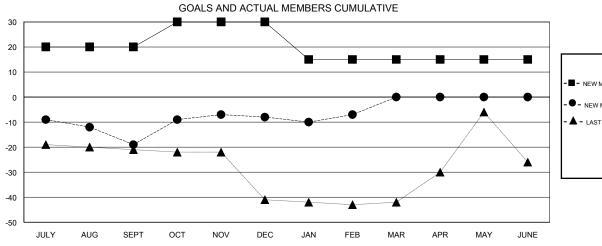
Results as of: 2/28/2017





## GOALS AND ACTUAL NEW CLUBS CUMULATIVE





	- NEW MEME	BER GROWTH	NET GOAL	
-•	- NEW MEM	BER GROWTH	ACTUAL	
-4	- LAST YEA	R MEMBERSHI	P ACTUAL	
_				

DROPPED CLUBS: 0	
DROPPED MEMBERS	
DECEASED	5
CLUB CANCELLED	0
OTHER	62
TOTAL	67

14 CLUBS OF 35 ADDED 1 OR MORE	GENDER DISTRIBUTION		
NEW MEMBERS	MALE FEMALE	682 (70.75%) 282 (29.25%)	
CLICK HERE FOR CUMULATIVE MEMBERSHIP DATA	TOTAL FAMILY UNIT MEMBERS		

DUES

FAMILY MEMBERS PAYING HALF

184

95